



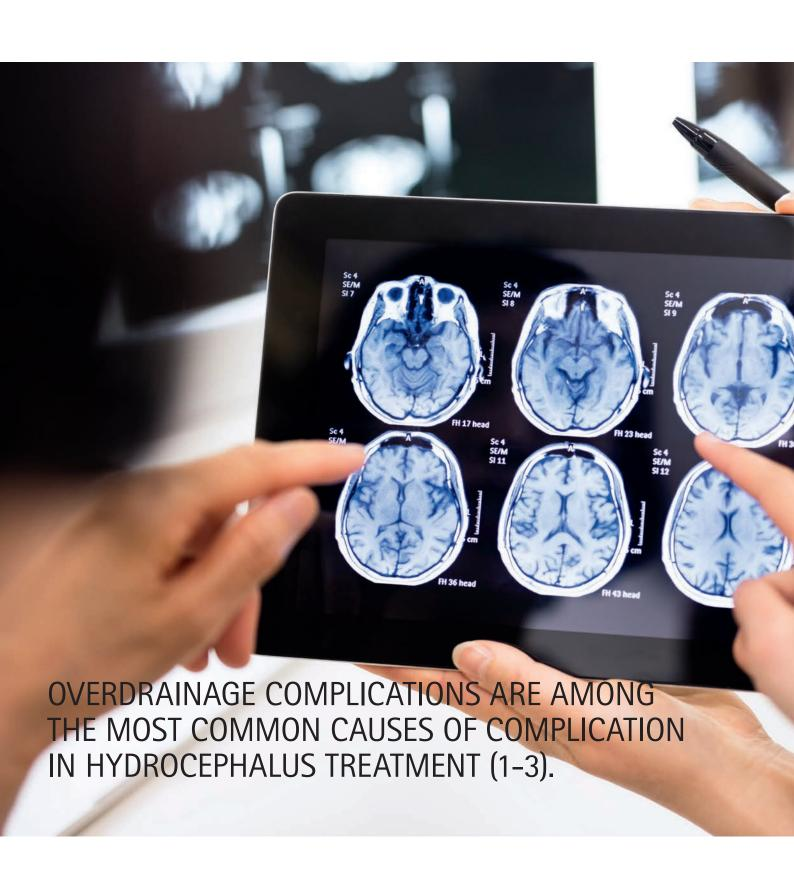


WE UNDERSTAND.

NEUROSURGERY

SHUNTASSISTANT® 2.0

ADD-ON VALVE FOR THE TREATMENT OF HYDROCEPHALUS









On average at least every 5th shunted patient experiences overdrainage (2, 4).



Common valve technology does not protect sufficiently against overdrainage symptoms.



Overdrainage can cause severe situations such as hygromas and hematomas.

- (1) Freimann FB, Sprung C. Shunting with gravitational valves-can adjustments end the era of revisions for overdrainage-related events? J Neurosurg. 2012 Dec;117(6):1197-204.
- (2) Lemcke J, Meier U, Müller C, Fritsch MJ, Kehler U, Langer N, Kiefer M, Eymann R, Schuhmann MU, Speil A, Weber F, Remenez V, Rohde V, Ludwig HC, Stengel D. Safety and efficacy of gravitational shunt valves in patients with idiopathic normal pressure hydrocephalus: a pragmatic, randomised, open label, multicentre trial (SVASONA). J Neurol Neurosurg Psychiatry. 2013 Aug;84(8):850-7.
- (3) Sundstrom N, Lagebrant M, Eklund A, Koskinen LD, Malm J. Subdural hematomas in 1846 patients with shunted idiopathic normal pressure hydrocephalus: treatment and long-term survival. J Neurosurg. 2017 Oct;27:1-8.
- (4) Boon AJ, Tans JT, Delwel EJ, Egeler-Peerdeman SM, Hanlo PW, Wurzer HA, Avezaat CJ, de Jong DA, Gooskens RH, Hermans J. Dutch Normal-Pressure Hydrocephalus Study: randomized comparison of low- and medium-pressure shunts. J Neurosurg. 1998 Mar;88(3):490-5.

THE VALVE

GRAVITATIONAL TECHNOLOGY

Depending on the body position of the patient the SHUNTASSISTANT® 2.0 gradually adapts the opening pressure automatically and counteracts possible overdrainage.

COMBINATION WITH DIFFERENTIAL PRESSURE VALVES

SHUNTASSISTANT® 2.0 proves its strength in combination with other valves. As overdrainage protection, it can be combined with differential pressure valves (even adjustable), either as an initial solution or as a secondary add-on device for patients with existing complications.

DESIGN

The slim, cylindric design enables a fast and easy implantation and is suitable for adults as well as pediatric hydrocephalus treatment.

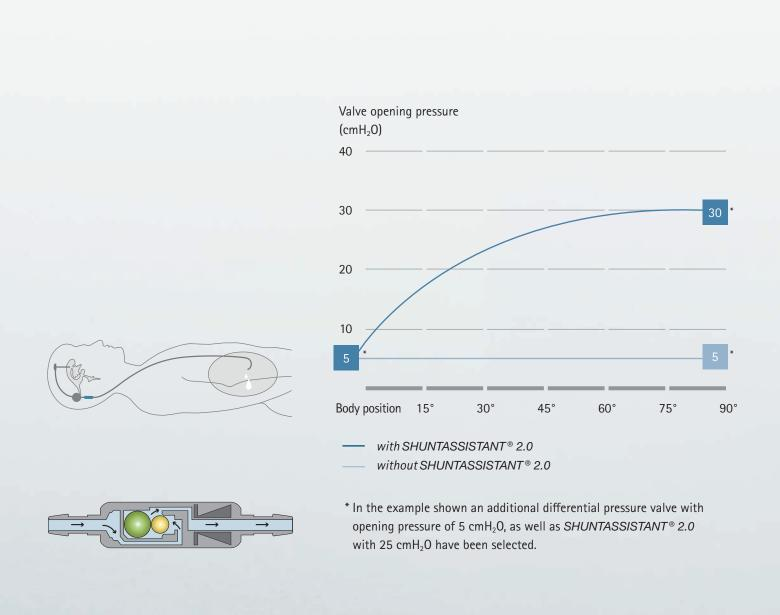




ADDITIONAL LP-VARIANTS

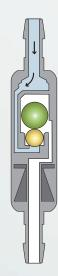


FUNCTION AND BODY POSITION









The functionality of *SHUNTASSITANT* ® 2.0 in different body positions is demonstrated in the Miethke App interactively.

HORIZONTAL BODY POSITION

In the horizontal position, the SHUNTASSISTANT® 2.0 is always open and does not present any resistance. The opening pressure is exclusively determined by an additional differential pressure valve in this body position.

An implantation parallel to the body axis of the patient, ensures a precise and reliable performance of the SHUNTASSISTANT® 2.0.

VERTICAL BODY POSITION

When the patient moves into an upright position, the SHUNTASSISTANT® 2.0 is activated by the tantalum ball (presented in green) and adapts the valve opening pressure automatically.

The SHUNTASSISTANT® 2.0 and the additional differential pressure valve form the total sum of valve opening pressure.



X-RAY RECOGNITION AND PRESSURE RECOMMENDATION



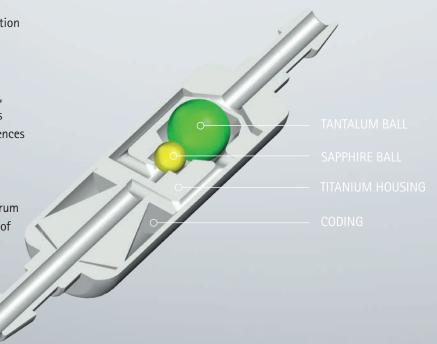
The integrated X-ray coding enables a simple detection of the pressure levels after implantation.

PRECISION

The valve material titanium assures high precision, durable reliability and biocompatibility. It prevents effectively external and subcutaneous pressure influences and is MRI compatible.

PRESSURE LEVELS

The 6 pressure levels offered cover the patient spectrum from newborn to the elderly and allow a wide range of applications in the treatment of hydrocephalus.



X-RAY CODING

Pressure level	Coding	Radiography
10 cmH₂0		
15 cmH ₂ 0		
20 cmH ₂ 0		
25 cmH₂0		
30 cmH₂0		
35 cmH₂0		



			ADULTS
		ADULTS	FROM 65 YEARS
	CHILDREN FROM		
NEWBORN AND	3 YEARS		
CHILDREN		25 cmH ₂ 0*	20 cmH ₂ 0*
UP TO 3 YEARS			
		20 cmH ₂ 0 * < 1.60 m	15 cmH ₂ 0* < 1.60 m
20 cmH ₂ 0*	25 cmH ₂ 0*	30 cmH ₂ 0 * > 1.80 m	25 cmH ₂ 0* > 1.80 m

^{*} This is a non-binding recommendation. The physician decides in each case individually.


PRESSURE RECOMMENDATION

The choice of the appropriate pressure level of *SHUNTASSISTANT® 2.0* depends on several other factors, including age, degree of activity, size and stature of the patient.

The values given apply to mobile patients. For patients with little mobility or a high BMI, the gravitational unit should be chosen lower than recommended here.

SHUNTASSISTANT® 2.0 - VALVE

Valve



Valve: d_o = 4.2 mm Connector: d_o = 1.9 mm

Art. No.	Opening pressure
FX100T	10 cmH₂0
FX101T	15 cmH₂0
FX102T	20 cmH₂0
FX103T	25 cmH₂0
FX104T	30 cmH₂0
FX105T	35 cmH₂0



SHUNTASSISTANT® 2.0 – VALVE WITH DISTAL CATHETER

Valve with distal catheter (900 mm)



Valve: $d_o = 4.2 \text{ mm}$ Connector: $d_o = 1.9 \text{ mm}$ Catheter: $d_i = 1.2 \text{ mm}$, $d_o = 2.5 \text{ mm}$

Art. No.	Opening pressure
FX118T	10 cmH₂0
FX119T	15 cmH₂0
FX120T	20 cmH₂0
FX121T	25 cmH ₂ 0
FX122T	30 cmH ₂ 0
FX123T	35 cmH₂0

SHUNTASSISTANT® 2.0 LP

SHUNTASSISTANT® 2.0 LP, STRAIGHT

Valve LP, straight



Valve: $d_o = 4.2 \text{ mm}$ Connector: $d_o = 1.4 \text{ mm}$ for connection with lumbar catheter Connector: $d_o = 1.9 \text{ mm}$ preverably used with Catheter: $d_i = 1.2 \text{ mm}$, $d_o = 2.5 \text{ mm}$

Art. No.	Opening pressure
FX106T	10 cmH ₂ 0
FX107T	15 cmH ₂ 0
FX108T	20 cmH₂0
FX109T	25 cmH₂0
FX110T	30 cmH₂0
FX111T	35 cmH₂0



SHUNTASSISTANT® 2.0 LP, STRAIGHT WITH DISTAL CATHETER

Valve LP, straight with distal catheter (900 mm)

►SAZOLP►	/	//
⊢ 12 mm →	900 mm	

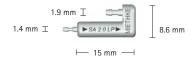
Valve: $d_o = 4.2 \text{ mm}$ Connector: $d_o = 1.4 \text{ mm}$ for connection with lumbar catheter Connector: $d_o = 1.9 \text{ mm}$ Catheter: $d_i = 1.2 \text{ mm}$, $d_o = 2.5 \text{ mm}$

Art. No.	Opening pressure
FX124T	10 cmH₂0
FX125T	15 cmH₂0
FX126T	20 cmH₂0
FX127T	25 cmH₂0
FX128T	30 cmH₂0
FX129T	35 cmH₂0

SHUNTASSISTANT® 2.0 LP

SHUNTASSISTANT® 2.0 LP, U-FORM

Valve LP, U-Form



Valve: $d_o = 4.2 \text{ mm}$ Connector: $d_o = 1.4 \text{ mm}$ for connection with lumbar catheter Connector: $d_o = 1.9 \text{ mm}$ preverably used with Catheter: $d_i = 1.2 \text{ mm}$, $d_o = 2.5 \text{ mm}$

Art. No.	Opening pressure
FX112T	10 cmH ₂ 0
FX113T	15 cmH₂0
FX114T	20 cmH ₂ 0
FX115T	25 cmH₂0
FX116T	30 cmH₂0
FX117T	35 cmH₂O



SHUNTASSISTANT® 2.0 LP, U-FORM WITH DISTAL CATHETER

Valve LP, U-Form with distal catheter (900 mm)



Valve: $d_o = 4.2 \text{ mm}$ Connector: $d_o = 1.4 \text{ mm}$ for connection with lumbar catheter Connector: $d_o = 1.9 \text{ mm}$ Catheter: $d_i = 1.2 \text{ mm}$, $d_o = 2.5 \text{ mm}$

Art. No.	Opening pressure
FX130T	10 cmH₂0
FX131T	15 cmH₂0
FX132T	20 cmH₂0
FX133T	25 cmH ₂ 0
FX134T	30 cmH₂0
FX135T	35 cmH₂0







NEUROSURGERY

WE UNDERSTAND THE GRAVITY OF THE SITUATION.

GRAVITATIONAL VALVES BY MIETHKE

AESCULAP® - a B. Braun brand

OUR SHUNTSYSTEMS - YOUR CHOICE

 $^{^*}$ in combination with SHUNTASS/STANT $^{\circ}$ 2.0 or proSA $^{\circ}$







SENSOR RESERVOIR SENSOR PRECHAMBER

TELEMETRIC SHUNT CONTROL – READING INNER VALUES

NOTES

Manufacturer acc. to MDD 93/42/EEC

■ CHRISTOPH MIETHKE GMBH & CO. KG

Christoph Miethke GmbH & Co. KG | Ulanenweg 2 | 14469 Potsdam | Germany Phone +49 331 62083-0 | Fax +49 331 62083-40 | www.miethke.com

AESCULAP® - a B. Braun brand

Distributed by
Aesculap AG | Am Aesculap-Platz | 78532 Tuttlingen | Germany
Phone +49 7461 95-0 | Fax +49 7461 95-2600 | www.aesculap.com

The product trademarks "GAV", "miniNAV", "proGAV", "proSA" and "SHUNTASSISTANT" are registered trademarks of Christoph Miethke GmbH & Co. KG in the majority of the world. For more detailed information please contact us: info@miethke.com.

The main product trademark "Aesculap" is a registered trademark of Aesculap AG.

Subject to technical changes. All rights reserved. This brochure may only be used for the exclusive purpose of obtaining information about our products. Reproduction in any form partial or otherwise is not permitted.